San Antonio Area Foundation Where Giving and Community Connect

2023 Community Information Session

Meet the CEI Team



Patricia Mejia Vice President, Community Engagement and Impact



Jennifer Cook Director of Strategy and Impact



Catherine Garcia Grants Administrator



Jesus Garcia-Gonzalez Senior Program Officer



Stephanie LaFroscia Director of Grants and Community Engagement



Gavin Nichols Senior Program Officer



Jane Paccione Managing Director, Collective Impact



Andrea Figueroa Senior Program Officer



Jo Ann Tobias-Molina SALSA Program Coordinator



Our Continued Journey

Building Trust through Transparency

CEI Strategic Planning Process

2018

Early 2017

Grants are now for Initial contract with FSG completed operational support with FSG was signed for original contract and an emphasis on equity presented findings to strategic planning. in response to partner our Leadership & feedback and work with Community & Board. Re-engage FSG. stakeholder FSG to work New Impact meetings with CEI Areas Equity & Started **Final Report** Operational Strategic and Findings Planning Grants 2020 & Beyond Mid 2017 **Early 2019** Equity lens and launch CEI team signs new FSG & the Area of our 4 new impact contract with FSG Foundation engaged in areas for grantmaking; specifically for our focus groups and one on grantmaking processes. alignment of nonprofit one meetings with over 70 We enter a transition year community members & capacity-building to for grantmaking. stakeholders.

San Antonio Area Foundation Where Giving and Community Connect CONNECT WITH US! **f (f) (in) (c) (k)**

grantmaking

Mid 2019

TR BBR 11 61888881 Mission Less The San Antonio Area Foundation serves as your most trusted and impactful philanthropic partner.

T

Vision: To close the opportunity gap for the people in San Antonio who need it most.

11

33888

: Missessil

金属

読む

What is Equity

Defined as the lack of disparity in life outcomes among groups of people classified by identity associations such as race, gender, ethnicity, age, physical ability, sexual orientation, etc.

> Improving equity means promoting justice and fairness within the procedures, processes, and distribution of resources by institutions and systems.

> > Equity has been achieved when who you are or where you are from no longer predicts your life outcomes.

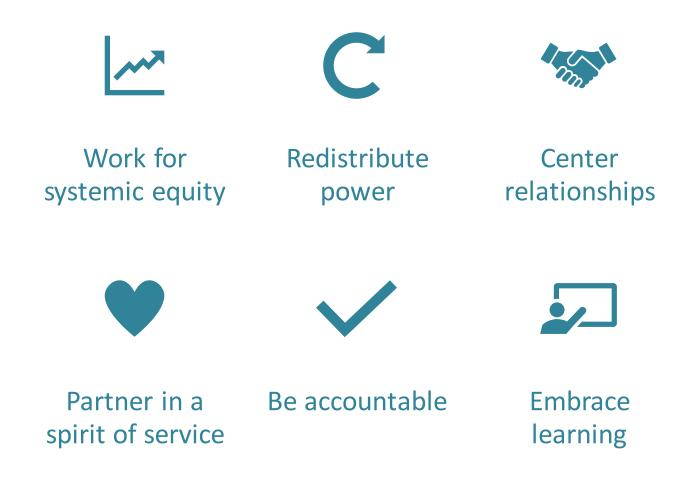
Trust-Based Philanthropy

When we trust each other, we work together in a more meaningful way.

Trust-Based

Philanthropy

Values



Our Grantmaking Approach

• Equitable Grant Practices

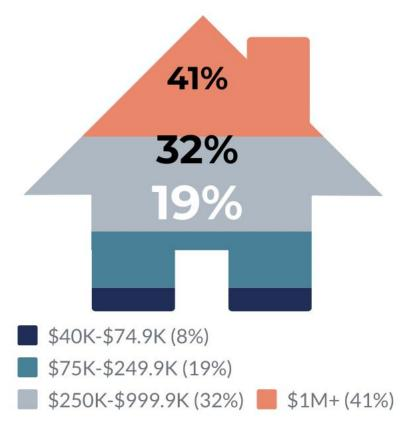
• Targeted

•General Operating Support

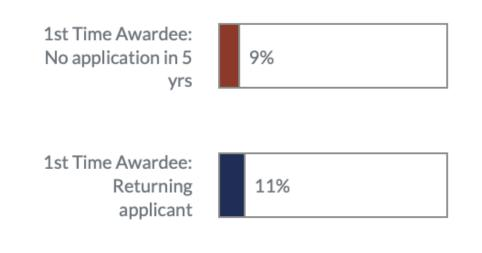
Community Input

2020 Snapshot

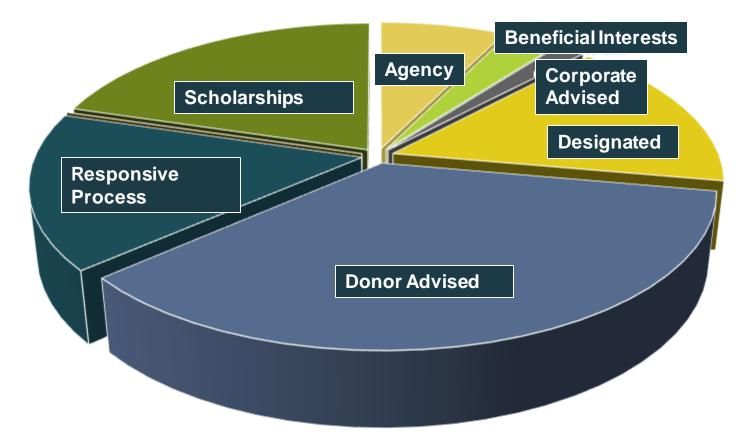
Budgets Large and Small



Reaching New Applicants



Community Foundations



\$48,481,344

TOTAL GRANTMAKING IN 2021 THROUGH THE SAN ANTONIO AREA FOUNDATION

\$26,093,081 Donor Advised Funds (DAF)

\$3,725,445 Responsive Grantmaking

\$5,154,161 Scholarships

\$6,297,261 Supporting Organizations


\$4,387,282 Designated

\$2,824,114 Additional Grants OUR DONORS REPRESENT A MOSAIC OF GENEROSITY, GIVING TO ALL FACETS OF OUR COMMUNITY AND ALWAYS GIVING FROM THE HEART. AS YOUR MOST TRUSTED AND IMPACTFUL PHILANTHROPIC PARTNER, IT IS OUR PRIVILEGE TO SAY "THANK YOU." HERE IS THE DIFFERENCE YOU MADE IN 2021.

Total Assets Under Management	\$1.1 BILLION
Charitable Funds	550+
Total Grantmaking	\$48.4 MILLION
To Nonprofits	\$41.4 MILLION
In Scholarships	\$5.1 MILLION
In Hardship Grants	\$1.9 MILLION
Total Nonprofit Grants	1,375
Nonprofit Community Leaders Trained	1,557



Responsive Grant



Responsive Grant

- Unrestricted, general operating support
- Three-year grant term
- Four Impact Areas in two cycles:
 - Cycle 1
 - Cultural Vibrancy
 - Youth Succes
 - Cycle 2
 - Successful Aging
 - Livable and Resilient Communities





Cultural Vibrancy

Supports organizations and programming that

- Ensure access to arts and cultural programming and encourage broad participation from all parts of our community
- Reflect the diverse cultures of the greater
 San Antonio area and
- Promote the value of arts and culture through arts education, advocacy, and the integration of arts and culture across sectors through innovative collaboration.





Youth Success

Supports organizations and programs that

- Encourage the achievement of <u>all</u> youth within the community throughout a student's education (cradle to career)
- Address disparities across youth educational outcomes
- Provide equitable access to opportunities and
- Engage communities by strengthening youth leadership and providing educational activities for parents and caretakers.

Successful Aging

Supports organizations and programs that

- Address the needs of older adults and their caregivers
- Recognize their ongoing contributions to diverse communities across the San Antonio area
- Provide opportunities for older adults to engage and connect and
- Build awareness of and collaboration between existing resources.





Livable and Resilient Communities

- Supports organizations, programs and initiatives that further access to affordable, safe, and stable housing; transportation; wellness resources and public spaces
- Public-private partnerships to create sustainable opportunities and address disparities in these areas across the San Antonio area and
- Platforms for community/stakeholder voice and leadership

Eligibility

- Grants are awarded to nonprofit organizations exempt from federal income tax under section 501(c)(3) of the Internal Revenue Code, schools, churches or governmental bodies that serve Bexar and the following surrounding counties: Atascosa, Bandera, Comal, Guadalupe, Kendall, Medina and Wilson.
- For this process, your organization must have a minimum of one year as an IRS designated 501(c)(3) by application deadline

Financial Summary

Financial Summary Form

Instructions: You MUST use this form. Provide organization's budget for current fiscal year and previous two (2) years of historical financial information in this spreadsheet. The Area Foundation retains the right to request full financial disclosure.

	Fiscal Year		Fiscal Year		Fiscal Year	
	2023		2022		2021	
	(mm/dd/yyyy)	_	(mm/dd/yyyy)		(mm/dd/yyyy)	
Revenue	\$ Amount	(%)	\$ Amount	(%)	\$ Amount	(%
Foundation Grants		0%		0%		0%
Corporate Grants		0%		0%		0%
Government Grants		0%		0%		0%
ndividual Gifts		0%		0%		0%
Contracts		0%		0%		0%
Membership Dues		0%		0%		0%
Program Fees		0%		0%		0%
Reimbursements		0%		0%		0%
Fundraising Events		0%		0%		0%
Dividends/Interest on Securities		0%		0%		0%
Other Investment Income		0%		0%		0%
In-Kind Support*		0%		0%		0%
Other (provide details below)		0%		0%		0%
Total Revenue	\$0	0%	\$0	0%	\$0	0%
Provide details on "Other" and ider	itify significant grants, g	overnment				
Provide details on "Other" and ider Expenses	s Amount	(%)	\$ Amount	(%)	\$ Amount	(%
Expenses						
		(%)		(%)		0%
Expenses Salaries Payroll taxes/Benefits		(%) 0%		(%) 0%		09
Expenses Salaries Payroll taxes/Benefits Contract Labor/Consultants		(%) 0% 0%		(%) 0% 0%		09 09 09
Expenses Salaries Payroll taxes/Benefits Contract Labor/Consultants Depreciation		(%) 0% 0%		(%) 0% 0% 0%		09 09 09
Expenses Salaries Payroll taxes/Benefits Contract Labor/Consultants Depreciation Insurance		(%) 0% 0% 0%		(%) 0% 0% 0%		09 09 09 09
Expenses Salaries Payroll taxes/Benefits Contract Labor/Consultants Depreciation Insurance Bank Fees/Interest		(%) 0% 0% 0% 0%		(%) 0% 0% 0% 0%		09 09 09 09 09
Expenses Salaries Payroll taxes/Benefits Contract Labor/Consultants Depreciation Insurance Bank Fees/Interest Conferences/Meetings		(%) 0% 0% 0% 0%		(%) 0% 0% 0% 0%		09 09 09 09 09 09 09
Expenses Salaries		(%) 0% 0% 0% 0% 0%		(%) 0% 0% 0% 0% 0% 0% 0%		09 09 09 09 09 09 09 09
Expenses Salaries Payroll taxes/Benefits Contract Labor/Consultants Depreciation insurance Bank Fees/Interest Conferences/Meetings Program Expenses Fravel/Mileage		(%) 0% 0% 0% 0% 0% 0%		(%) 0% 0% 0% 0% 0% 0%		09 09 09 09 09 09 09 09 09
Expenses Salaries Payroll taxes/Benefits Contract Labor/Consultants Depreciation insurance Bank Fees/Interest Conferences/Meetings Program Expenses Fravel/Mileage Marketing/Printing/Publications		(%) 0% 0% 0% 0% 0% 0% 0% 0%		(%) 0% 0% 0% 0% 0% 0% 0% 0% 0%		09 09 09 09 09 09 09 09 09 09 09
Expenses Salaries Payroll taxes/Benefits Contract Labor/Consultants Depreciation Insurance Bank Fees/Interest Conferences/Meetings Program Expenses		(%) 0% 0% 0% 0% 0% 0% 0% 0% 0%		(%) 0% 0% 0% 0% 0% 0% 0% 0% 0%		09 09 09 09 09 09 09 09 09 09 09
Expenses Salaries Payroll taxes/Benefits Contract Labor/Consultants Depreciation insurance Bank Fees/Interest Conferences/Meetings Program Expenses Fravel/Mileage Marketing/Printing/Publications Fundraising Rent/Occupancy		(%) 0% 0% 0% 0% 0% 0% 0% 0% 0% 0%		(%) 0% 0% 0% 0% 0% 0% 0% 0% 0% 0%		099 099 099 099 099 099 099 099 099 099
Expenses Salaries Payroll taxes/Benefits Contract Labor/Consultants Depreciation insurance Sank Fees/Interest Conferences/Meetings Program Expenses Fravel/Mileage Marketing/Printing/Publications Cundraising Rent/Occupancy Felephone/Technology/Utilities Postage/Shipping		(%) 0% 0% 0% 0% 0% 0% 0% 0% 0% 0% 0%		(%) 0% 0% 0% 0% 0% 0% 0% 0% 0% 0% 0%		099 099 099 099 099 099 099 099 099 099
Expenses Salaries Payroll taxes/Benefits Contract Labor/Consultants Depreciation insurance Bank Fees/Interest Conferences/Meetings Program Expenses Fravel/Mileage Marketing/Printing/Publications Frundraising Rent/Occupancy Telephone/Technology/Utilities Postage/Shipping Equipment/Supplies		(%) 0% 0% 0% 0% 0% 0% 0% 0% 0% 0% 0% 0%		(%) 0% 0% 0% 0% 0% 0% 0% 0% 0% 0% 0% 0%		099 099 099 099 099 099 099 099 099 099
Expenses Salaries Payroll taxes/Benefits Contract Labor/Consultants Depreciation nsurance Bank Fees/Interest Conferences/Meetings Program Expenses Fravel/Mileage Marketing/Printing/Publications Fundraising Rent/Occupancy Telephone/Technology/Utilities Postage/Shipping Equipment/Supplies n-Kind Expense*		(%) 0% 0% 0% 0% 0% 0% 0% 0% 0% 0% 0% 0% 0%		(%) 0% 0% 0% 0% 0% 0% 0% 0% 0% 0% 0% 0%		90 90 90 90 90 90 90 90 90 90 90 90 90 9
Expenses Salaries ^a ayroll taxes/Benefits Contract Labor/Consultants Depreciation nsurance Bank Fees/Interest Conferences/Meetings Program Expenses Travel/Mileage Marketing/Printing/Publications Fravel/Mileage Marketing/Printing/Publications Fravel/Mileage Marketing/Printing/Publications Conferences Prodecians Costage/Shipping Captione/Technology/Utilities Ostage/Shipping Captiones -Kind Expense*	\$ Amount	(%) 0% 0% 0% 0% 0% 0% 0% 0% 0% 0% 0% 0%		(%) 0% 0% 0% 0% 0% 0% 0% 0% 0% 0% 0% 0%		099 099 099 099 099 099 099 099 099 099
Expenses Salaries Payroll taxes/Benefits Contract Labor/Consultants Depreciation insurance Bank Fees/Interest Conferences/Meetings Program Expenses Travel/Mileage Marketing/Printing/Publications Frundraising Rent/Occupancy Felephone/Technology/Utilities Postage/Shipping Equipment/Supplies in-Kind Expense* Dther (provide details below)	\$ Amount	(%) 0% 0% 0% 0% 0% 0% 0% 0% 0% 0% 0% 0% 0%	\$ Amount	(%) 0% 0% 0% 0% 0% 0% 0% 0% 0% 0% 0% 0% 0%	\$ Amount	09 09 09 09 09 09 09 09 09 09 09 09 09 0
Expenses Salaries Payroll taxes/Benefits Contract Labor/Consultants Depreciation Insurance Bank Fees/Interest Conferences/Meetings Program Expenses Iravel/Mileage Marketing/Printing/Publications Fundraising	\$ Amount	(%) 0% 0% 0% 0% 0% 0% 0% 0% 0% 0% 0% 0% 0%		(%) 0% 0% 0% 0% 0% 0% 0% 0% 0% 0% 0% 0%		(%) 09 09 09 09 09 09 09 09 09 09 09 09 09

Community impact

- A clear vision of the organization's role in making a difference in the community.
- The organization plays a unique and important role in its ecosystem and has broader impact for the sector.

- Summarize community needs
- Unique or/or innovative about your work
- High level results

Investment in Equity

 The organization demonstrates a commitment to equity through its statements, goals, actions and progress.

- Selecting zip codes
- Demographic breakdown
- Engagement & organization decision making

Strength of Organization

 The organization's board and staff are engaged in fundraising and sustaining the organization; have a clear commitment to mission and demonstrate the capacity to carry out the work.

 The work is guided by a strategic plan, and the organization's programs align with its mission. Organization description and background

• Staff list

• Board List

Financial Health

The organization is in reasonable financial condition.

• Budget narrative

Financial
 Summary

Impact Area and sector selection Identifying your budget range Board questions and Staff lists

Supplemental materials

Grant amounts by Budget Size

Budget Size	Grant Award
Under \$40,000	\$4,000
\$40,000- \$74,999	\$8,000
\$75,000-\$249,999	\$15,000
\$250,000-\$999,999	\$25,000
\$1,000,000 +	\$50,000

Helpful Reminders

- Technical assistance is available until 4 PM of the deadline day
- You will have until 11:59 PM to submit your application
- Virtual Office Hours, Wednesdays 4pm 6pm on Zoom
- Grant writing support for organizations with budgets under \$75,000
- Print a copy to see that all required documents are attached
- If possible, have someone else read it and double check it

2023 Responsive Timeline: Cycle One

Cultural Vibrancy and Youth Success

- January 18: Application Open
- March 1: Application Deadline
- June: Award Notifications

2023 Responsive Timeline: Cycle Two

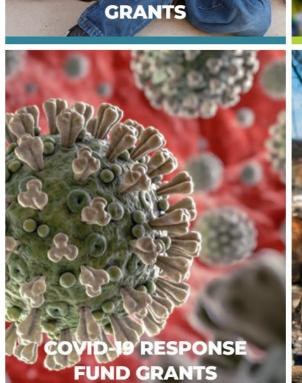
Successful Aging & Livable & Resilient Communities

April 26: Application Opens June 7: Application Deadline September: Award Notification

Connecting with our team

- Technical Support related to online application: Catherine Garcia <u>cgarcia@saafdn.org, (</u>210) 228-3757
- Youth Success: Andrea Figueroa afigueroa@saafdn.org, (210) 242-4773
- Cultural Vibrancy: Stephanie LaFroscia <u>slafroscia@saafdn.org</u>, (210) 228-3754
- Livable and Resilient Communities: Jesus Garcia-Gonzalez jggonzalez@saafdn.org, (210) 228-3751
- Successful Aging: Gavin Nichols gnichols@saafdn.org, (210) 242-4720






ANIMAL SERVICES



BIOMEDICAL RESEARCH

GRANTS



GRANTS

CAPITAL NAMING

RIGHTS GRANTS

living unit





Resources

Remember that statement "more than grantmaking?" Here we go!

Supporting, Strengthening and Sustaining Nonprofits

- Nonprofit management certifications
- Training events
- Membership program

San Antonio Area Foundation

Where Giving and Community Connect

- Facility usage (new facility coming soon!)
- Resource room (available in our new facility)





San Antonio Area Foundation Where Giving and Community Connect

Nonprofit Certificate and Cohort Programs

Building the Capacity of Nonprofit Leaders and Volunteers

Making Nonprofits Stronger

- Providing affordable, customer-driven training for nonprofit professionals and volunteers
- Building connections and peer relationships
- Encouraging life-long learning
- For more information <u>www.saafdn.org</u>





Certificate Programs

- Supervisory and Management Program
 - Builds supervisory skills of frontline and midlevel managers
 - Evidence-based curriculum taught by university faculty
 - 8th cohort underway fee \$695
- Nonprofit Management Certificate Program
 - Essential topics -- budgeting, fundraising, leadership, volunteer management, board governance and more
 - For those interested in learning about nonprofit best practices or new to the sector

- Offered twice annually fee \$860
- Enroll in individual sessions \$80 each



Which is Right For You?

Nonprofit Management Certificate

Supervisory & Management Skills Certificate

Leadership, fundraising, board governance, financial management and more	Supervisory skills for first-time managers
Two-month cohort, 12 sessions	Two-month cohort, nine sessions
Taught by Subject matter experts	Taught by University Faculty
36 hours	30 hours
Cost \$860	Cost: \$695
Certificate upon completion	Certificate upon completion



Building NP Technical Skills -- NEW

- Positions nonprofit leaders with technical expertise and insight to lead their organizations into the future
- Explores data analytics and visualization, innovation process management and cybersecurity
- Research-driven content and experiential activities
- Assigned readings and self-reflection
- Taught by university faculty
- Earn certificate from UTSA and CEUs
- 15-hour program fee \$1200



HOLT Values-Based Leadership[™] Fellows Leadership Program

Leadership Training alongside executive peers

- Builds understanding of and confidence in CEO and senior-level roles
- Nationally-recognized proven leadership curriculum
- Includes self-assessments
- Nonprofit Management Training
 - Fundraising, DE&I, board governance, HR basics and more
 - Taught by subject matter experts
- 8-month program
- Fee \$1995









Board Training Options

Creating sustainability through a well-trained board of directors

Board Training

Training to help board members learn about roles, responsibilities and effective governance practices.

- Board Workshops
- Board Bootcamp offered twice a year
- Board Day offered occasionally









Facility Usage

Meeting space for collaboration and fostering ideas

Facilities

UNDER CONSTRUCTION AND COMING SOON!

Our meeting space has been a vital component in connecting our community with providing intentional meeting space for collaboration and growth.

As the San Antonio Area Foundation transitions into a new facility, please expect meeting rooms along with amenities to be available for your needs.

.....more to come !!!







Membership Program

Even more benefits when becoming a member

Benefits of Membership

- Complimentary Members-Only Learning Events
- Prorated plans with "no need to renew" until January 2024
- 25% Discounts on ALL one day and individual seminars

- Access to BoardEffect (for nonprofits with an operating budget of \$5M or less)
- Membership recognition on our website and a social media post







Resource Room

Under construction and coming soon...

Resource Room

The Area Foundation has found a new home that is being redesigned to suit the Area Foundation team and will soon offer first-class meeting and training space for local nonprofits. Please stay tuned for more information regarding the opening of our new office space.

Access to the Foundation Directory will resume at that time.

The Area Foundation is a partner of the Foundation Center's Funding Information Network.



Knowledge to build on.



